Involvement of Women in Handloom Segment: An Empirical Study With Reference To Krishna District, Andhra Pradesh

D.Srinivasa Rao¹, N.Sreedhar² & B. Ravi Kumar³

Correspondence: B. Ravi Kumar, Dept. of MBA, Amrita Sai Institute of Science and Technology, India.

To cite this article: Rao, D., Sreedhar, N., & Kumar, B. R. (2018). Involvement of Women in Handloom Segment: An Empirical Study With Reference To Krishna District, Andhra Pradesh. *American Economic & Social Review*, 3(1), 1-11. Retrieved from http://www.cribfb.com/journal/index.php/aesr/article/view/137

Received: June 19, 2018 Accepted: June 30, 2018 Online Published: August 25, 2018

Abstract

The handloom is a traditional craft work of India and it provides employment opportunities to lakhs of people in the rural and urban areas of our country. In the world women constitutes approximately 50% of the total population but society is still male dominated one. In India women contributed substantially to the economic growth of the country. The relationship between gender and the economy has considerable importance in Indian society. In general attitude of the people women are second grade citizens and they are makers of food, pickles, papads, masalas etc,. But their role is very important in every economic activity, either it is household work or cultivation or industry or service sector etc,. Like the other sectors the role of women weavers is very much important in handloom sector. Handloom sector is unique in India. The handloom weaving is household profession, followed by generations. In these households, women play an important role. Handloom sector is the only manufacturing sector in which women producing for women.

Keywords: Women Weavers, Participation of Work, Handloom Sector, Krishna District, Andhra Pradesh

Introduction

Handloom sector in India is growing and has been undergoing many changes within its structure that affect its main features. Handloom weaving plays an important role in the growth process of the state as well as the country. This sector has been considered prominent because of the traditional artisan craft skills of the weavers which meet the local needs and demands. Irrespective of gender the Handloom sector has self sustaining mechanism. There is a sufficient flexibility for all types of communities to take up handloom production as a profession. In modern times the handloom sector has different strengths. It is simple, and is associated with appropriate technology. Women as a whole in the world wide suffer from secondary status. In India also they are in lower most hierarchy. The discrimination of women is related to her socio-economic status but differs from region to region, in rural and urban areas.

¹Research Scholar - Dept. of Economics, Rayalaseema University, Kurnool, India.

²Dept. of Economics, Rayalaseema University, Kurnool, AP. India

³Dept. of MBA, Amrita Sai Institute of Science and Technology, India.

The Handloom Sector is one of the largest unorganized economic activities after agriculture and constitutes an integral part of the rural and semi rural livelihood. Handloom weaving constitutes one of the richest and most vibrant aspects of the Indian cultural heritage. The sector has an advantage of being less capital intensive, minimal use of power, eco-friendly, and flexibility of small production, openness to innovations and adaptability to market requirements. It is a natural productive asset and tradition at cottage level, which has sustained and grown by transfer of skill from one generation to other.

Handloom weaving is largely decentralized and the weavers are mainly from the vulnerable and weaker sections of the society, who weave for their household needs and also contribute to the production in the textile sector. The weavers of this industry are keeping alive the traditional craft of different States.

The level of artistry and intricacy achieved in the handloom fabrics is unparalleled and certain weaves/designs are still beyond the scope of modern machines. Handloom sector can meet every need ranging from the exquisite fabrics, which takes months to weave, to popular items of mass production for daily use.

As per 3rd Handlooms Census, carried out in 2009-10, more than 43 lakh people are engaged in weaving and allied activities which were 65.5 lakh as per 2nd handloom census conducted during 1995-96. Out of the 38.47 lakh adult weavers and allied workers in the country, 77% are women and 23% male weavers, 10% of the weavers are from scheduled castes (SCs), 18% of the weavers are from scheduled tribes (STs), 45% are from other backward classes (OBCs) and 27% are from other castes.

Objectives of the study

The main purpose of the study is to examine the work participation of women handloom weavers in Krishna district. The objectives of the study are

- 1) To study the work participation of the women in handloom sector in Krishna district.
- 2) To study the socio-economic conditions of women handloom weavers in Krishna district.
- 3) To estimate the improvement in the socio-economic status of women handloom weavers by using government schemes.
- 4) To study the problems and prospects of handloom industry in Krishna district.

Period of the Study

The study mainly examines the work participation of women weavers in handloom sector in Krishna district from 2006 to 2016 i.e. 10 years period.

Collection of Data

The study is based on primary data and secondary data. We have collected primary data from 70 respondents by using a structured questionnaire and through personal interview method. The secondary data was collected from books, periodic journals, articles related to the present research.

Primary Data

The main source of the data is from the handloom weavers who are working under societies or independent weavers. For primary data collection 70 women weavers were selected. A structured questionnaire is used for the survey which contain simple, multiple choice questions. For primary data collection the observation method, personal interview method and group discussion method are used.

Secondary Data

Secondary data has been collected from published and unpublished reports by the government, departments and societies of the handloom sector and also from books, periodic journals and various websites related to present research study and handloom census of Ministry of Textiles ,Government of India.

Sampling Techniques

Simple random sampling was used in present research. Women handloom weavers is the sample and Krishna district is the population.

Area of the Study

This study was limited to women handloom weavers of seven mandals in Krishna district. The weavers spread throughout the district, Majority of weavers reside in Guduru, Pedana, Ghantasala, Bandar, Challapalli, Movva and Gannavaram mandals.

Sample Size .There are 58 primary handloom weavers co-operative societies existed in Krishna district with membership of 7.047 weaver artisans and 4.865 weavers are outside the co-operative fold. That is 11,912 handloom weavers in Krishna District. Among them 7,085 weavers are women weavers. A sample of 70 weavers are randomly selected from Krishna district, Andhra Pradesh.

Analysis and Interpretation of Data

The data is collected from 70 sample respondents. A structured questionnaire was given to the respondents to collect primary data. The data is analyzed by using the tables on the basis of age, sex, marital status, literacy, size of the family, working hours, income per month and health ground.

Table − 1 Age wise Classification of women weavers

Sl. No	Age group	No. of respondents	percentage
1	Up to 20 yrs	08	11.43
2	20 - 40 yrs	35	50.00
3	40 - 60 yrs	21	30.00
4	Above 60 years	06	08.57
	Total	70	100

According to the above table majority of women weaver respondents (50.0%) belong to the age group between 20 and 40 years. Only 6 members are above the age of 60 years with 8.57%

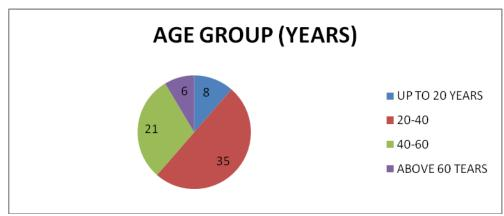


Table – 2 Type of work

Sl. No	Nature of work	No. of respondents	Percentage
1	weaving	14	20.00
2	Bobbin winding	18	25.71
3	Warping	17	24.29
4	Dyeing	16	22.86
5	Others	05	07.14
	Total	70	100

Source: primary data

According to the data the participation of women weaver respondents is same in all work areas but less in weaving area.

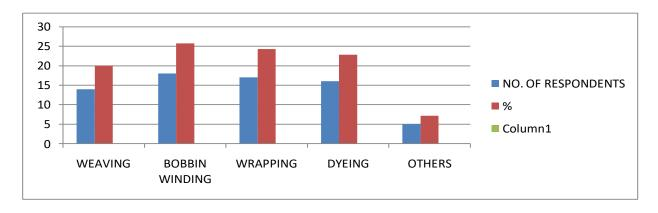
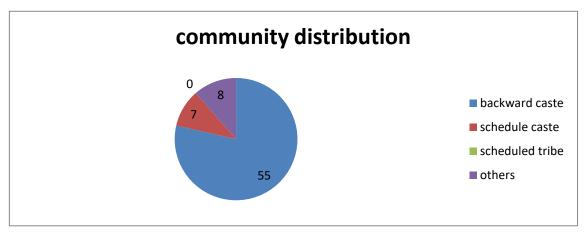


Table -3Community wise Classification of women weavers

Sl. No	Community	No. of respondents	percentage
1	ВС	55	78.57
2	SC	07	10
3	ST	00	00
4	Others	08	11.43
	Total	70	100

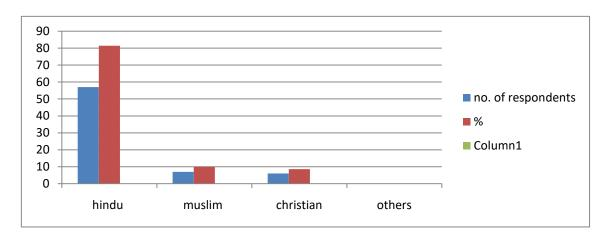


According to the data 55 weaver respondents out of 70 belong to backward community with 78.57%, 11.43% are belong to other communities, 10% respondents belong to scheduled caste and none of the respondents are belong to scheduled tribe.

Table - 4Religion wise Classification of women weavers

Sl. No	Religion	No. of respondents	percentage	
1	Hindu	57	81.43	
2	Muslim	07	10.0	
3	Christian	06	8.57	
4	Others	00	00	
	Total	70	100	

Source: primary data

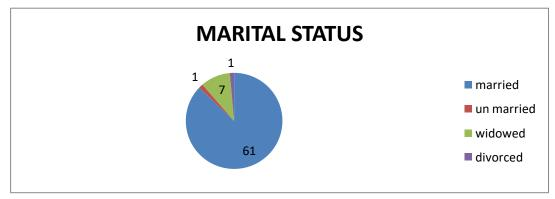


According to the study majority of the women respondents (81.43%) belong to Hindu religion, 10% respondents belong to Muslim and the rest belong to Christian religion.

Table –5 Classifications of women weavers on the basis of marital status

Sl. No	Marital status	No. of respondents	percentage
1	Married	61	87.14
2	Un married	01	01.43
3	Widow	07	10.0
4	Divorcee	01	01.43
_	Total	70	100

Source: primary data

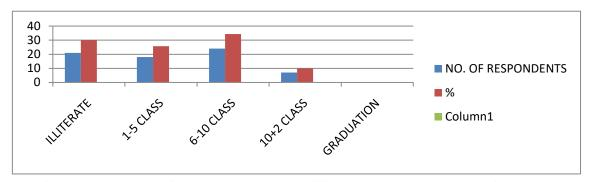


According to the data majority of the women respondents 61 out of 70 (87.14%) are married and 10% are widowed. Unmarried and divorced are 1% of total respondents.

Table – 6 Classification of women weavers on literacy level

Sl. no	Literacy level	No. of respondents	Percentage
1	Illiterates	21	30.00
2	1-5 class	18	25.71
3	6 – 10 class	24	34.29
4	10 + 2 class	07	10.00
5	Graduation	00	00
	Total	70	100

Source: primary data

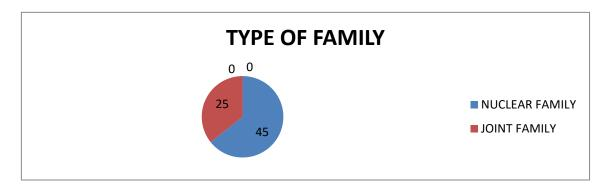


According to the data 30% of women respondents are illiterates. 25.71% completed their primary education and 34.29% completed secondary education. Only 10% are studied up to inter level and none of them are at graduation level.

Table -7 Type of family

Sl. No	Type of family	No. of respondents	Percentage
1	Nuclear	45	64.29
2	Joint	25	35.71
	Total	70	100

According to the data majority of the respondents (64.29%) are under nuclear families and 35.71% are under joint families.



Size of family Table - 8

Sl. no	Size of family	No. of respondents	Percentage
1	Small (up to 3)	15	21.43
2	Medium(4-6)	35	50.00
3	Large(above 6)	20	28.57
	Total	70	100

Source: primary data

According to the data 50% of the women weaver respondents have medium size of family which consists of 4 to 6 members. Very less (21.43%) number of respondents consisting up to 3 members which is very small family.

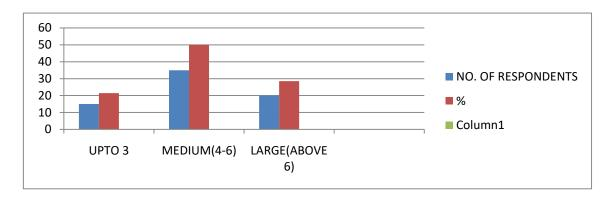


Table-9.Residential status

Sl.No	House	No. of respondents	Percentage	
1	Own	60	85.71	
2	Rent	10	14.29	
	Total	70	100	

Source: primary data

According to the data majority of the respondents (85.71%) have own houses and 14.29% of the respondents are living in rented houses.

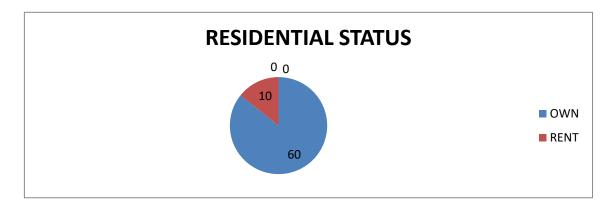


Table-10. Type of house

39	55.71
14	20.0
07	10.00
10	14.29
70	100

Source: primary data

According to the data majority of the respondents (55.71%) are dwelling in thatched houses. A few respondents (10.0%) are dwelling in R.C.C houses.

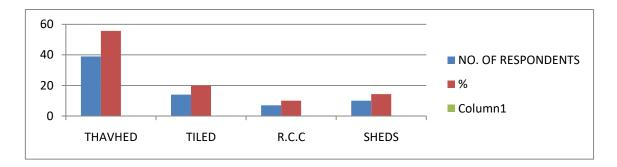


Table-11.Selection of job

Sl. no	Preference	No. of respondents	Percentage
1	Inheritance	52	74.29
2	Job opportunities	10	14.28
3	Interest	08	11.43
	Total	70	100

Source: primary data

According to the data majority of the women weaver respondents (74.29%) are choosing the occupation by inheritance. Only 11.43% of the respondents prefer the occupation by their interest.

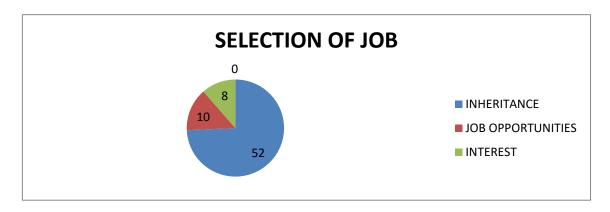


Table-12. Category of weavers

Sl. no	Category	No. of respondents	Percentage
1	Independent weavers	04	5.71
2	Working under master weaver	28	40.0
3	Working under Co-operative weavers	38	54.29
	Total	70	100

According to the data majority of the respondents (54.29%) are working under co-operative societies. 40% of the respondents are working under master weavers. Only 5.71% of the respondents are independent weavers.

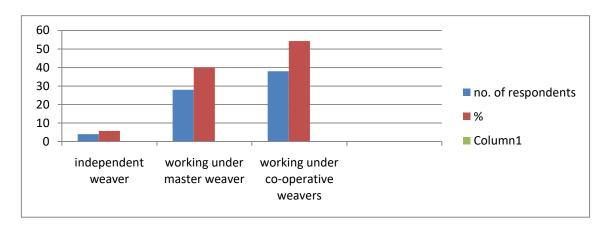


Table-13. Working hours per day

Sl. no	Working hours	No. of respondents	Percentage
1	Up to 8 hrs	63	90.00
2	8 – 12 hrs	07	10.00
3	Above 12 hrs	00	00
	Total	70	100

Source: primary data

According to the data majority of the respondents (90%) are working up to 8 hours per day and only 10% of the weavers are working 8-12 hours per day.

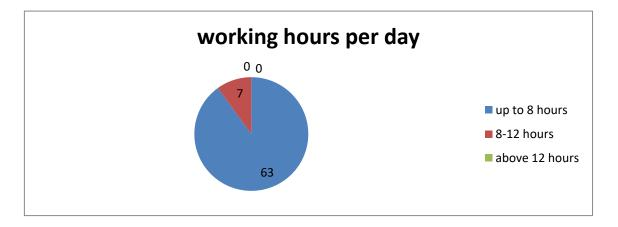


Table-14. Wage levels

Sl. no	Average income per day	No. of respondents	Percentage
1	Rs. 100 – 200	40	57.14
2	Rs. 201 -300	26	37.15
3	Above Rs. 300	04	05.71
	Total	70	100

According to the data majority of the respondents (57.14%) are earning in between Rs. 100 to 200 per day. Only 5.71% of the respondents income is Rs.300 above.

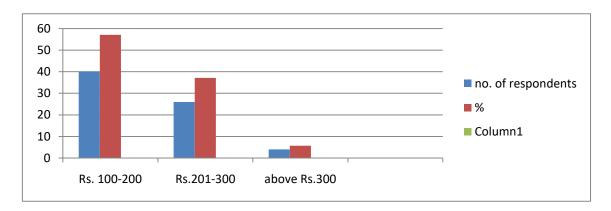


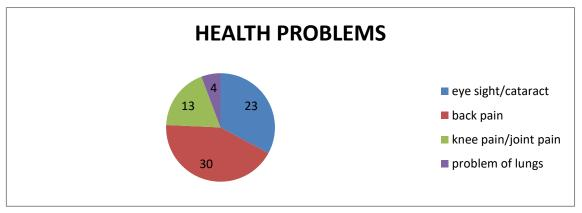
Table – 15 Health problems

Sl.no	Health problems	No. of respondents	percentage
1	Eye sight / cataract	23	32.86
2	Back pain	30	42.86
3	Knee pain / joint pain	13	18.57
4	Problem of lungs	04	05.71
	Total	70	100

Source: primary data

According to the data majority of the respondents (42.86%) are suffering form backpain followed by 32.86% respondents suffering from eye sight /cataract.

18.57% of the respondents are suffering from joint pains and knee pains and only 5.71% of the respondents suffering from the problem of lungs.



Findings

According to the information collected from the respondents there are some major findings. They are:

- 1.Majority of women weaver respondents (50.0%) belong to the age group between 20 and 40 years
- 2. The participation of women weaver respondents is same in all work areas but less in weaving area.
- 3. 55 weaver respondents out of 70 belong to backward community with 78.57%,
- 4. Majority of the women respondents (81.43%) belong to Hindu religion
- 5. Majority of the women respondents 61 out of 70 (87.14%) are married
- 6 It is observed that 30% of women respondents are illiterates.
- 7. Majority of the respondents (64.29%) are under nuclear families and 35.71% are under joint families.
- 8. 50% of the women weaver respondents have medium size of family which consists of 4 to 6 members.
- 9. Majority of the respondents (85.71%) have own houses and 14.29% of the respondents are living in rented
- 10. Majority of the respondents (55.71%) are dwelling in thatched houses. A few respondents (10.0%) are dwelling in R.C.C houses.
- 11. Majority of the women weaver respondents (74.29%) are choosing the occupation by inheritance
- 12. Majority of the respondents (54.29%) are working under co-operative societies.. Only 5.71% of the respondents are independent weavers.
- 13. Majority of the respondents (90%) are working up to 8 hours per day and only 10% of the weavers are working 8-12 hours per day.
- 14. Majority of the respondents (57.14%) are earning in between Rs. 100 to 200 per day. Only 5.71% of the respondents income is Rs.300 above.
- 15. Majority of the respondents (42.86%) are suffering form backpain followed by 32.86% respondents suffering from eye sight /cataract, 18.57% of the respondents are suffering from joint pains and knee pains and only 5.71% of the respondents suffering from the problem of lungs.

Summary & Conclusion

The central and state government should take some steps at different levels. To overcome the problems of women weavers, easy credit and cheep credit should be provided to women weavers through the banks, other financial institutions and government. Handloom weaving plays an active role in the growth process of the state as well as the nation. This sector has been considered prominent because of the traditional artisan craft skills of the weavers which meet the local needs and demands. Handloom sector has different strengths in the modern economy. It is simple, and is associated with appropriate technology. The world, which is seeking for clean air and water, handlooms are well suited because they are eco-friendly in nature. Handloom sector has self sustaining mechanism, training for irrespective of gender. The inheritance of skills and capacities is beyond the realm and reach of any modern training and educational institution. There is a sufficient flexibility for all types of communities to take up handloom weaving as a profession.

References

Srinivasachari P.(1965), The Handloom Industry, Khadi and Village Industries Commission Publication, pp.1-12. The Handloom and Women, Khadi Gramodyog, Vol.7,No.2,pp.76-78. Hussain M.I., (1975),

Parikh, Indira, (1991), "Women Weavers", Oxford and IBH Publishing Pvt. Ltd. New Delhi, Bombay and Calcutta. Narashimhan, Sakuntala (1999): "Empowerment of Women: An Alternative Strategy for Rural India," Saga Publication India Pvt. Ltd, New Delhi.

- Reddy, Narasimha, (2006), Women Handloom Weavers, Facing the burnt, Gender and Trade Policy, Centre for Handloom Information and Policy, pp. 1-7.
- Ashalata P, Acharya.M.,(2009) "Changing Families and Life Style of Women weavers From Co-Operative Society at Manipur",Shodh. Samiskshaa Mulyankan(International Research Journal)- ISSN 0974-2832 Vol.II, Issue-7.
- Female Work Participation Rates in India, An Analysis, Rao D.P.(Eds)Status of Women in Education, Employment and Social Exclusion, Serials Publications, New Delhi,pp.141-159. (2011)
- Women in Handloom Industry: Problems and Prospects, B. Premsundar & J.Kannan, Journal of Economic and Business Review, December 2013 www.epratrust.com Vol 1 Issue- 1 p.32-38.
- Women in Handloom Industry: Problems and Prospects, B. Premsundar & J.Kannan, Journal of Economic and Business Review, December 2013 www.epratrust.com Vol 1 Issue- 1 p.32-38
- Tasneem Shazli, and prof. Abdul Munir, Female work participation in Handloom industry- A case study of Mubarakpur town, Azangarh District, U.P. Journal of education and society policy. 1: (2014).

Copyrights

Copyright for this article is retained by the author(s), with first publication rights granted to the journal. This is an open-access article distributed under the terms and conditions of the Creative Commons Attribution license (http://creativecommons.org/licenses/by/4.0/)